



Parent Meeting Introduction to Read Write Inc.


Teach a child to read and keep that child reading and we will change everything.

And I mean everything.

Jeanette Winterson



Who is Read Write Inc. for?



Black Hat Bob

Black Hat Bob is on his ship.

This is his peg leg.

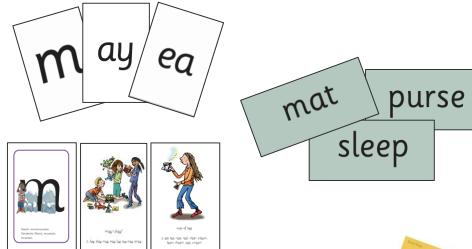
8



 Augusto
 Augusto



Read Write Inc. Phonics daily lessons





Read/Writ	19.023	Phonics							
	itty								
43 imit	Read Wr	te Read Writer	Read Writer	Read Wh	Read White	ReadWit	Read Wr	Read Witte to.	<u>Phonics</u>
5	Pin it	Mydog	Billy the	Scruf	Playday	Lost	Barke	A very dange	rous
5	Red Ditt	Set 1 Story	Set 2 Story	Set 3 St ve ng nk	Set 4 Stor	Set 5 St		dinosaur	
5				re ny ni	•,	ay		Set 7 Story 12 ous cious tious	JAN
5						101100-0000			200
53	Story by Gill Mur Illustrated by Th Series develop	Story by GII Munton Illustrated by Tim Arc Series developed by	Story by GIII Munton Illustrated by Tim Arc Series developed by	Story by Gill Mur Illustrated by Ti Series develop	Story by Gill Munton Illustrated by Tim Arc Series developed by	Series develop	Story by Gill Mut Illustrated by Th Series develop	Story by Gill Munton Illustrated by Tim Archbold Series developed by Ruth Miskin	
Σ									2

Destilites	2993739/29/29	2000372002010	2003720420120	Tara City Dia ma	1933 (1972a-cm	Phonics
	C→ Get W Purple	גֹ <mark>ך Get \</mark> Pink ו	C→ Get W Orange	C C→ Get W Yellow	C Get W Blue Bo	
<3	<u>۲</u> ۲	<3	<⊐ _	<3	<⊐	47 STEA
	Contraction of the second seco		Set of the	A ching a chicken Geo Sec 3 Million Dirigitanda (1-1) en Chicken Basilio	Constraints for the second sec	Array and a second
43	43	<3	<3	<3	43	5
£}	Σ>	5	<u>۲</u>	£} .	∑} .	☆
<3 🔮	谷 🚵	<ℑ 🛃	勾 🛃	<₃ 🛃	<⋧ 💈	<u>م</u>
5.2	2	£}	2	52	5.2	Erestendent by Rev Black 2




One-to-one tutoring – 'keep up, not catch up!'





What is phonics?

Sounds



Graphemes

demonstrate, containing, roamed, trivial, injured, whimper



English alphabetic code

- 44 sounds
- 26 letters
- Over 150+ graphemes (letter combinations)

One of the most complex alphabetic codes in the world.



Speed Sounds Set 1 and Set 2

Consonant sounds – stretchy

f	l	m	n	r	S	V	Z	sh	th	ng nk

Consonant sounds – bouncy

b	c k	d	g	h	j	р	qu	t	W	X	y	ch

Vowel sou	unds – bo	uncy			Vowel so	unds – st	retchy	
a	е	i	0	u	ay	ee	igh	OW

Vowel sounds – stretchy

00	00	ar	or	air	ir	ou	oy
----	----	----	----	-----	----	----	----



Pure Sounds (ruthmiskin.com)

Sound pronunciation guide






Speed Sounds Set 3

Consonant sounds

Consona	ant sour	ius												
f	l		m		n	r	S	v		Z	S	h	th	ng
ff	ll	r	nm	r	ın	rr	SS	ve		ZZ	t	i		nk
ph	le	r	nb	k	n	wr	se			S	c	i		
							с			se				
							се							
b	с	d	C	3	h	j	р	qu	t	\	N	Х	y	ch
bb	k	dc	-			g	pp	-	t۱	t w	/h			tch
	ck					ge								
	ch					dge								
Vowel so	ounds													
a		е		i		0	u	a	y	e	e	ig	jh	ow
		ea						a-	e	e-	e	ĺ	-e	<u>0-</u> e
								a	i	ļ	J	i	.e	oa
										e	a		i	0
										e	2		y	
00	00)	ar	(or	air	ir	ou		oy	ir	e	ear	ure
û-e				0	or	are	ur	ow	/	oi				
ue				0	re		er							
ew				0	เพ									
				0	u									
	1	1		1		1	1	1	1		1			1 /

Ruth Miskin

Sounds + blending = word reading







Meet Fred



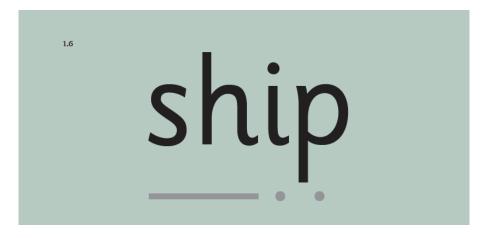


Teach spelling using Fred Fingers





'Special Friends', 'Fred Talk'



Black Hat Bob

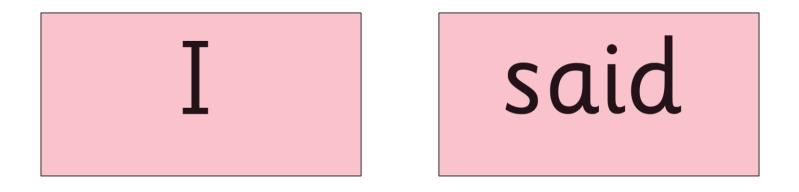
Black Hat Bob is on his ship.

This is his peg leg.





Red Words



This is Red Hat Rob.



"I will grab that cash box," he said.



Three reads

Read Wr	ne Read Write	ne. Read Writer	Read Wri	Read Write	Read WF	Read Wr	Rend Write to. Phonics
Pin it Red Ditt		-	Scruft Set 3 St vengnk	Playday Set4 Story ₄y	Lost Set 5 St ay		A very dangerous dinosaur Set 7 Story 12 ous clous tious
Story by Gill Mun Illustrated by Tir Series develop	Illustrated by Tim Arcl	Story by Gill Munton Illustrated by Tim Arcl Series developed by	Story by Gill Mun Illustrated by Tir <mark>Series develop</mark>	Story by Gill Munton Illustrated by Tim Arcl Series developed by	trany ly ani eta Secondo y Te Series develop	Story by Gill Mun Illustrated by Tin Series develop	Story by Gill Munton Illustrated by Tim Archbold Series developed by Ruth Miskin





"Snatchosaurus is a very dangerous dinosaur," she said. "So it's obvious! We need to find an *even more* dangerous dinosaur to catch him!"

"But where can we find a dinosaur like that?" asked Stegosaurus, cautiously.

"We will make one!" came the reply.

So they got out their scissors, and their pencils, and their paper, and their card, and their paints, and their sticky tape ... and they made ... a Catchasnatchosaurus! And the famous Snatchosaurus was never seen again!



15

Which books will children bring home?



Read Write Inc. Phonics eBook Library



Welcome to the Read Write Inc. Phonics eBook Library.

Here you'll find eBooks of the core Storybooks for *Read Write Inc. Phonics*, from the Sound Blending books to Grey level. There are also two non-fiction eBooks for each level, from Green to Grey. Click the resources tab to explore the collection, or download our overview chart for a full list.

You can assign these eBooks for pupils to read at home after the 'third read' of the book in class.

Ready to get started? Find out how to set up individual student logins and more on our support site.

Not subscribed yet? Find out how to subscribe to the Read Write Inc. Phonics eBook Library.





Virtual Classroom films





How do I use the Virtual Classroom?

- 1. Set aside 10 minutes to watch a film with your child each day.
- 2. Find a quiet space for your child to watch the film on a laptop or tablet.
- 3. Praise your child as they join in with the lesson make it fun!

The more they practise using these films, the quicker they'll learn to read.



What can I do?

- 1. Use pure sounds rather than letter names.
- 2. Use Fred Talk to help your child to read and spell words.
- 3. Listen to your child read their Storybook every day.
- 4. Watch the Virtual Classroom films together.
- 5. Read stories to your child every day.



Free Video Tutorials (ruthmiskin.com)

OUR OUR HEADTEACHER'S RIGHTS NURSERY CURRICULUM PARENTS DOCUMENTS HOME CHRISTIAN CHRISTIAN CLASSES & RESPECTING WELCOME VALUES EVEN VISION Seal Church Of England Primary School A Curriculum to Inspire... Home » Curriculum » Phonics About Phonics English Get Reading. Keep Reading. Reading Change Everything. Θ Phonics Read Write Inc. was brought into Seal Primary in 2014 in order to develop children's Forest School reading, writing, and spelling to the highest possible standard. It is undertaken as the first lesson every morning within small groups depending on the child's age and ability. All teaching members of staff have been trained in order to teach these groups and develop children's reading and writing. The children are assessed every term and re-Music grouped according to their ability and progress.

Useful videos:

What is RWI

phonics: https://schools.ruthmiskin.com/training/view/gkMFhGhC/H9eKKm2Z

Understanding

phonics: https://schools.ruthmiskin.com/training/view/mtFQ45s6/Cq3p3gK8

How to say the

sounds: https://schools.ruthmiskin.com/training/view/1iHVfWau/CZWuSo41

Listening to your child

read: https://schools.ruthmiskin.com/training/view/nWynb4EN/nzzjlAuz

Sound blending: https://schools.ruthmiskin.com/training/view/wqL1mGyP/axopR2KS

Reading digraphs with your

child: https://schools.ruthmiskin.com/training/view/uhQzpWkG/fvJaJoDN

Supporting spelling: https://schools.ruthmiskin.com/training/view/cBKpLpir/Yf2gfqHz

The phonics screening

check: https://schools.ruthmiskin.com/training/view/bdyA7DE3/qwCcR0I9

If you have any questions about Read, Write INC or phonics, please contact Miss Theobald at: otheobald@inspiream.org.uk

RWI parent powerpoint

 \square



Online resources available

Ruth Miskin Parents' Page: https://www.ruthmiskin.com/parents/

Ruth Miskin Facebook: https://www.facebook.com/miskin.education

Free e-books for home reading: http://www.oxfordowl.co.uk/Reading/



Reading feeds the imagination, it expands horizons and offers new and exciting ways of seeing and making sense of our lives and of the world around us.

Michael Morpurgo



Any questions?



